

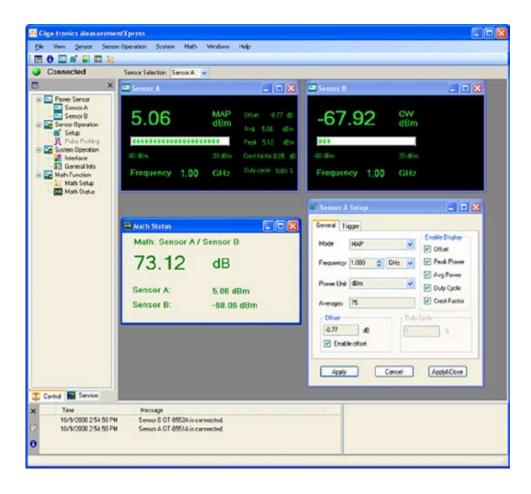


GT-8554A USB Power Sensor 10 MHz to 26.5 GHz

PC-based Universal Power Meter

Advanced Power Sensor Technology

- Outstanding accuracy and repeatability
- 2000 readings/sec exceptional speed
- Internal zero and cal ideal for ATE



The Giga-tronics GT-8550A series USB Power Sensors are designed for fast measurement speed, wide dynamic range and high accuracy. The unique circuit topology is highly reliable, with performance that excels where extremes of measurement speed and accuracy are required. The PC based platform allows for lower cost than traditional power meters and power sensors, and with a laptop PC is ideal for field portable power measurement or remote monitoring applications.

The Giga-tronics GT-8550A series USB Power Sensors include the powerful application software, Measurement Xpress. The Measurement Xpress software provides a suite of measurement capabilities in the familiar, easy-to-use Microsoft® Windows format, and allows for point and click selection of multiple power sensors and displays.

Advanced Power Sensor Technology

The Giga-tronics GT-8550A series USB Power Sensors offer accurate power measurement of RF and microwave signals. Fast measurement speed, wide dynamic range and low VSWR make these broadband power sensors ideal for R&D laboratory, manufacturing test, field installation and field maintenance applications.

The GT-8550A series USB Power Sensors are fully calibrated. Unlike traditional power meters and power sensors, there is no need to call or zero the sensor prior to making measurements, eliminating sources of error and enhancing ease-of-use. The ruggedized body increases reliability and reduces damage from mishandling.

The Giga-tronics GT-8551A 100 MHz to 8 GHz, operational to 10 GHz, USB Power Sensor can be used in wireless communications and component testing wherever signals with modulation are present. Measurement modes include CW mode, modulated average power, burst average power, pulse average power and crest factor.

The Giga-tronics GT-8552A 100 MHz to 8 GHz, operational to 10 GHz, USB Peak Power Sensor, features pulse profiling for use in measuring pulse parameters for defense and communication applications wherever pulse waveforms are present. The pulse profiling application includes multiple markers and gate functions for accurate pulse characterization. The GT-8552A USB Peak Power Sensor measurement modes include CW mode and modulation modes, as well as the Peak Power Mode.

The Giga-tronics GT-8888A USB Power Sensor with 10 MHz to 8 GHz frequency coverage, operational to 10 GHz, the GT-8553A USB Power Sensor with 10 MHz to 18 GHz frequency range, and the GT-8554A USB Power Sensor with 10 MHz to 26.5 GHz frequency range are optimized for fast, accurate power measurement of continuous wave (CW) RF and microwave signals.



Specifications

Specifications apply over 0 °C to 50 °C unless otherwise indicated. Typical specifications describe expected but non-warranted performance.

Frequency Range

Sensor Model	Specifications
GT-8554A	10 MHz to 26.5 GHz

Dynamic Range

Sensor Model	Specifications
GT-8554A	-50 dBm to +20 dBm

Maximum Peak Power (Damage Level)

Sensor Model	Specifications
GT-8554A	+23 dBm (200 mW)

Maximum input power: +20 dBm Maximum input voltage: 25 Vdc

VSWR

Sensor Model	Specifications		
	10 MHz to 10 GHz	10 GHz to 26.5 GHz	
GT-8554A	1.20:1	1.30:1	

Recommended Calibration Cycle

Recommended calibration cycle is one (1) year

Accuracy

Measurement uncertainty is computed from the individual cal factor, mismatch, linearity, noise and temperature error factors, and can be computed as either worst case (sum of the applicable error terms) or RSS, representing the most probable error, where RSS is the square root of the sum of the squares of the error terms.

Accuracy is typically < 2% (RSS) mid-band with source VSWR 1.2:1 (or better) at 25 °C +/- 5 °C.

GT-8554A Error Factors

Calibration Factor	10 MHz to 1 GHz	1 GHz to 10 GHz	10 GHz to 18 GHz	18 GHz to 26.5 GHz
-50 to +20 dBm	2.5%	2.4%	2.7%	3.7%

Linearity	10 MHz to 26.5 GHz	
+15 to +20 dBm	3%	
-15 to +15 dBm	2.5%	
-50 to -15 dBm	2%	

Noise ¹	10 MHz to 26.5 GHz
-30 to +20 dBm	0.1%
-40 to -30 dBm	0.25%
-50 to -40 dBm	0.5%

Note 1: Noise measured with a 5 second integration time.

Temperature	0°C to 10°C	10 °C to 20 °C	20 °C to 30 °C	30 °C to 40 °C	40 °C to 50 °C
-50 to +20 dBm	2%	0.75%	0%	0.75%	2%

Zero Offset	10 MHz to 26.5 GHz	
-50 to +20 dBm	1 nW typical at 25 °C, 5 nW typical 0 °C to 50 °C	

Measurement Speed

Sensor Model	Specification
GT-8554A	2000 Reading/second typical

Video Bandwidth

Sensor Model	Specification
GT-8554A	100 Hz minimum

General Specifications

USB Voltage	+4.5 Volts to +5.5 Volts
USB Power ²	450 mA typical, 500 mA maximum
Operating Temperature	0 °C to +50 °C
Storage Temperature	-20 °C to +75 °C
USB Cable Length	15 ft (5 m) maximum
Dimensions (10 GHz)	2" H x 2.5" W x 3" D (50 mm H x 65 mm W x 75 mm D)
Dimensions (18, 26.5 GHz)	2" H x 2.5" W x 3.5" D (50 mm H x 65 mm W x 90 mm D)
Weight	< 1 lbs (< 0.5 kg)
Environmental	MIL-PRF-28800F, Class 3 WEEE compliant, RoHS compliant
Safety	EN 61010 and CE compliant
Emissions	EN 61326 and FCC compliant

Note 2: a USB 2.0 Power Hub is recommended, particularly when using multiple sensors.

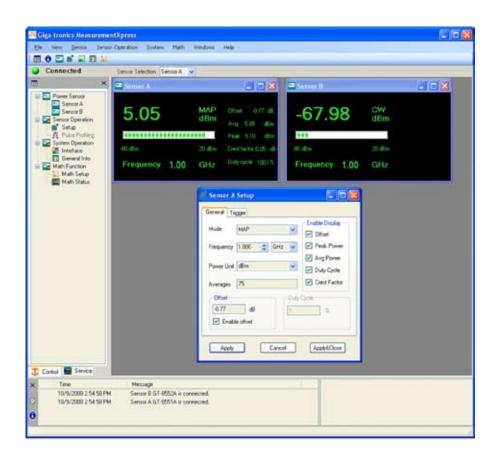
Recommended PC Requirements

Parameter	Specification
Operating System	Microsoft® Windows XP, Windows Vista (32) or Windows 7 (32 or 64)
Processor Speed	> 500 MHz
RAM	> 256 MB
Hard Disk Space	> 50 MB
USB Interface	USB 2.0



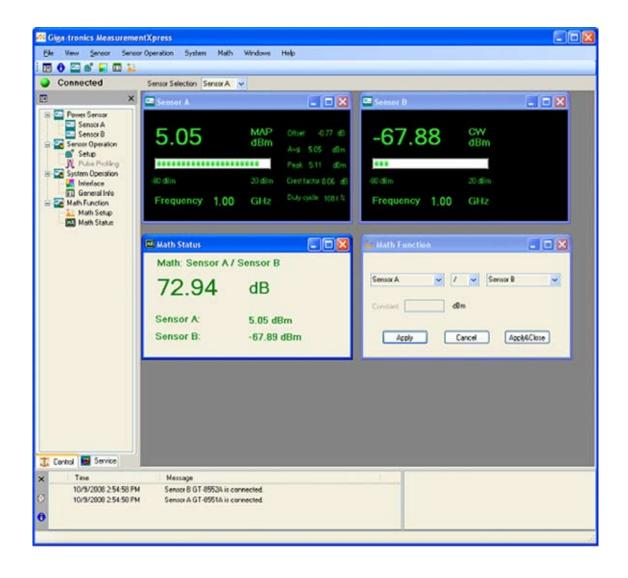


The Giga-tronics GT-8550A series USB Power Sensors are designed for use with a standard PC running Microsoft® Windows. The Giga-tronics GT-8550A series USB Power Sensors include the easy-to-use application software, Measurement Xpress. The Measurement Xpress software provides a suite of measurement capabilities which include remote control and multi-channel power measurements. Features include a graphical user interface (GUI) with easily selectable multi-channel displays.



Benefits of Measurement Xpress

- Familiar Microsoft® Windows Interface
- Easy to read numbers and bar graphs
- Fast update rate allows real time circuit tuning
- Internal zero and cal powers up ready to measure



GT-8554A Front Connections

Connection	Description
RF Input	Low VSWR RF input. SMA (m) connector

GT-8554A Rear Connections

Connection	Description
USB Port	Rugged 4-Pin USB

Items included with the GT-8554A

The GT-8554A USB Power Sensor includes the following: 2 M (6 foot) USB cable; a USB flash drive containing the installation guide, user'smanual and the Measurement Xpress software; and a Calibration Certification certificate.



Ordering Information

Giga-tronics has a network of RF and Microwave instrumentation sales engineers and a staff of factory support personnel to help you find the best, most economical instrument for your specific applications. In addition to helping you select the best instrument for your needs, our staff can provide quotations, assist you in placing orders, and do everything necessary to ensure that your business transactions with Giga-tronics are handled efficiently.

Model Number	Description
GT-8554A	USB Power Sensor, 10 MHz to 26.5 GHz, CW

Available Options and Accessories

Option	Description
01	Add 5 meter (15 foot) extra-long USB cable
05	Soft Carrying Case (Large case for laptop computer and sensors)

Giga-tronics Support Services

At Giga-tronics, we understand the challenges you face. Our support services begin from the moment you call us. We help you achieve both top-line growth and bottom-line efficiencies by working to identify your precise needs and implement smart and result orientated solutions. We believe and commit ourselves in providing you with more than our superior test solutions. For technical support, contact:

Tel: 1-800-726-GIGA (4442) or (925) 328-4669 Email: support@gigatronics.com

Updates

All data is subject to change without notice. For the latest information on Giga-tronics products and applications, please visit our website:

http://www.gigatronics.com

